

2a head detail section

1 1/2"= 1'-0"

CENTOR recommends that the advice of qualified engineer is followed for the header design of all openings particularly where the width of the opening is greater than 12 ft. Refer to CENTOR's "Engineering Design Guide" for more information.

2b head detail section

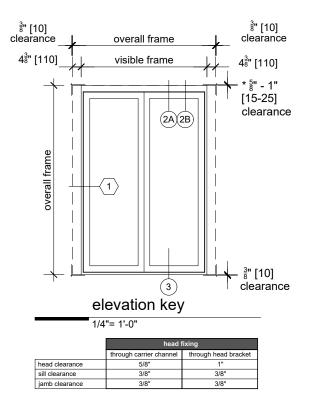
1 1/2"= 1'-0"

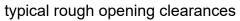
3 sill detail 1 1/2"= 1'-0"

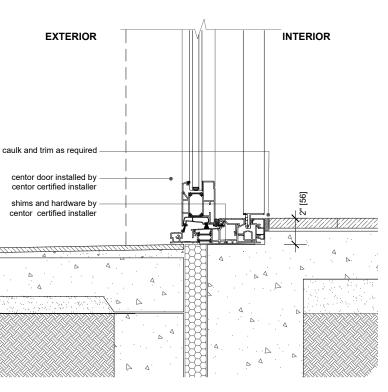
Δ.

Date	07 April 2022	Pages	1 o
Dwg no	CD_NAM_400.03	Scale	11

400 Series 2x6 Brick Facade - Folding Door







2" = 1'-0"

Page size tabloid Revision B

